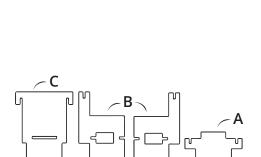
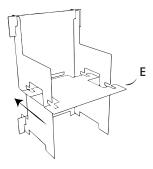
PRINTABLE KIDS CHAIR

WHAT'S INSIDE THE BOX?

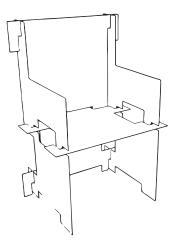
- **1x** Seat (A)
- **2x** Side (B)
- 1x Back (C)

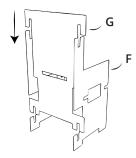


Check if you have all the parts.



Slide seat E into the slots. Your chair is ready!





Grab side F and place next to each other. Slide back G into the slots from above.

